IP68

WEATHERPROOF ELECTRICAL & CONNECTORS

View the Weatherproof Range of Electrical Connectors from Hylec

The Weatherproof connectors range is designed to ensure high performance connections in the most adverse conditions. Examples include: Rain, flood, tide, sand, snow, ice, industrial washes, chemicals, oil and grease.

From simple garden connections right up to projects such as lighting the night-time Malaysian Grand Prix, the Weatherproof range has a wide selection of connectors certain to meet your installation needs.





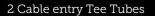
A Weatherproof connector for every situation

2 - 6 POLES

CURRENCY RANGE 17 - 32A

VOLTAGE RANGE 250 - 500V








3 Cable entry Tee Tubes



3 Cable entry "Y" Style Tee Tubes



3 Cable entry, long "T" Style Tee Tubes




4 Cable entry "H" Style Tee Tubes



Chassis Mounted Tee Plugs/Sockets



Tee Plugs/Sockets



Micro Tee Plugs/Sockets

